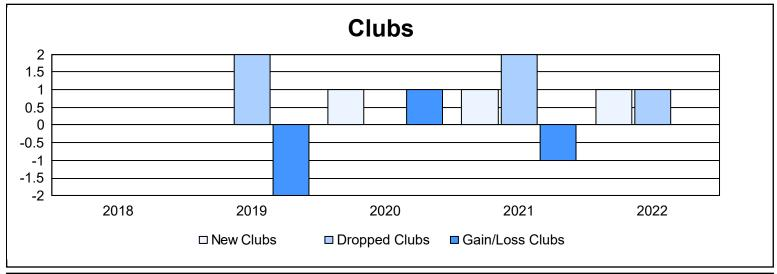
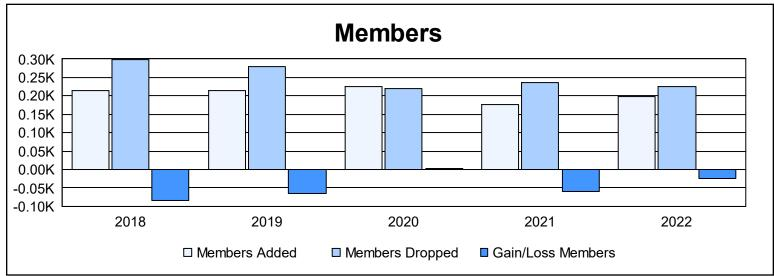
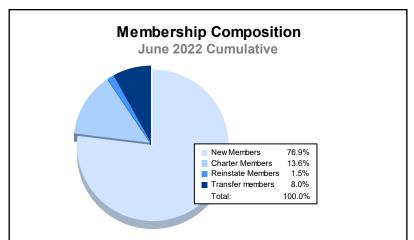
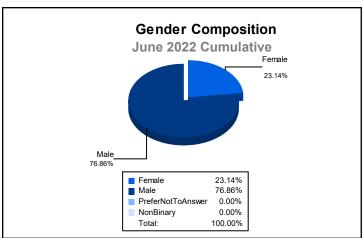
District 108 LA As of June 2022 Cumulative

Year	New Clubs	Dropped Clubs	Gain/ Loss Clubs	New Members	Charter Members	Reinstate Members	Transfer Members	Total Member Added	Total Members Dropped	Gain/ Loss Members
2017-2018	0	0	0	178	0	3	33	214	299	-85
2018-2019	0	2	-2	175	0	6	33	214	280	-66
2019-2020	1	0	1	176	27	8	14	225	221	4
2020-2021	1	2	-1	101	33	5	37	176	237	-61
2021-2022	1	1	0	153	27	3	16	199	224	-25
Average	1	1	0	157	17	5	27	206	252	-47









MBR0065 Page 2 of 2 10/11/2022 7:46:10AM